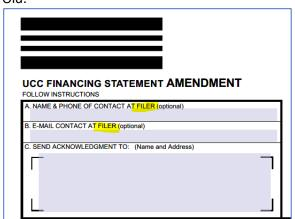


Changes to IACA forms:

- All form instructions are on the first page, followed by the form.
- All forms deleted additional carbon copy pages.
- All forms were updated with a revised date of 7/1/2023.

UCC1, UCC3, UCC5, UCC11 changed from the word 'filer' to 'submitter' in boxes A and B.



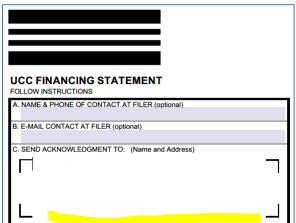


New:

| UCC FINANCING STATEMENT AMENDMENT | |
|--|---|
| FOLLOW INSTRUCTIONS | |
| A. NAME & PHONE OF CONTACT AT SUBMITTER (optional) | |
| | |
| B. E-MAIL CONTACT AT SUBMITTER (optional) | |
| C. SEND ACKNOWLEDGMENT TO: (Name and Address) | |
| C. CETE ACTUAL TELESCONE TO TO. (Name and Addison) | _ |
| | |
| | |
| | |
| SEE BELOW FOR SECURED PARTY CONTACT INFORMATION | _ |

UCC1 and UCC3 Added language to box C that interested parties must contact the secured party for information.

Old:



New:

| C VV . | |
|--|----|
| | |
| | |
| | |
| | |
| | |
| | |
| | |
| UCC FINANCING STATEMENT | |
| FOLLOW INSTRUCTIONS | |
| | |
| A. NAME & PHONE OF CONTACT AT SUBMITTER (optional) | |
| | |
| B. E-MAIL CONTACT AT SUBMITTER (optional) | |
| | |
| C. SEND ACKNOWLEDGMENT TO: (Name and Address) | |
| — (Hallo alla Hallos) | |
| | |
| | ٠, |
| | |
| | |
| | |
| SEE BELOW FOR SECURED PARTY CONTACT INFORMATION | _ |
| CEL DELOTT ON CECULED I ART I CONTACT IN CHIRATION | |

UCC1 Instruction changes:

Instructions for UCC Financing Statement (Form UCC1)

Please type or laser-print this form. Be sure it is completely legible. Forms with handwritten entries may be rejected. Read and follow all Instructions. especially Instruction 1; use of the correct name for the Debtor is crucial.

Fill in form very carefully; mistakes may have important legal consequences. If you have questions, consult your attorney. The filing office cannot give legal advice.

Unless specifically required by applicable state law, **DO NOT** include social security numbers, driver's license numbers, financial account numbers or other non-public personally identifiable information anywhere on the form.

Form instructions are intended for paper forms. Electronic UCC filing parameters and instructions may differ from the below instructions.

Send completed form and any attachments to the filing office, with the required fee.

ITEM INSTRUCTIONS

A and B. To assist filing offices that might wish to communicate with filer, filer may provide information in item A and item B. These items are optional.

- C. Complete item C if filer desires an acknowledgment sent to them. If filing in a filing office that returns an acknowledgment copy furnished by filer, present simultaneously with this form the Acknowledgment Copy or a carbon or other copy of this form for use as an acknowledgment copy.
- 1. **Debtor's name.** Carefully review applicable statutory guidance about providing the debtor's name. Enter only one Debtor name in item 1 --_ either an organization's name (1a) or an individual's name (1b). If any part of the Individual Debtor's name will not fit in line 1b, check the box in item 1, leave all of item 1 blank, check the box in item 9 of the Financing Statement Addendum (Form UCC1Ad) and enter the Individual Debtor name in item 10 of the Financing Statement Addendum (Form UCC1Ad). Enter Debtor's correct name. Do not abbreviate words that are not already abbreviated in the Debtor's name. If a portion of the Debtor's name consists of only an initial or an abbreviation rather than a full word, enter only the abbreviation or the initial. If the collateral is held in a trust and the Debtor name is the name of the trust, enter trust name in the Organization's Name box in item 1a.
- 1a. Organization Debtor Name. "Organization Name" means the name of an entity that is not a natural person. A sole proprietorship is not an organization, even if the individual proprietor does business under a trade name. If Debtor is a registered organization (e.g., corporation, limited partnership, limited liability company), it is advisable to examine Debtor's current filed public organic records to determine Debtor's correct name. Trade name is insufficient. If a corporate ending (e.g., corporation, limited partnership, limited liability company) is part of the Debtor's name, it must be included. Do not use words that are not part of the Debtor's name.
- 1b. Individual Debtor Name. "Individual Name" means the name of a natural person; this includes the name of an individual doing business as a sole proprietorship, whether or not operating under a trade name. The term includes the name of a decedent where collateral is being administered by a personal representative of the decedent. The term does not include the name of an entity, even if it contains, as part of the entity's name, the name of an individual. Prefixes (e.g., Mr., Mrs., Ms.) and titles (e.g., M.D.) are generally not part of an individual name. Indications of lineage (e.g., Jr., Sr., III) generally are not part of the individual's name, but may be entered in the Suffix box. Enter individual Debtor's surname (family name) in Individual's Surname box, first personal name in First Personal Name box, and all additional names in Additional Name(s)/Initial(s) box.

If a Debtor's name consists of only a single word, enter that word in Individual's Surname box and leave other boxes blank.

For both organization and individual Debtors. Do not use Debtor's trade name, DBA, AKA, FKA, division name, etc. in place of or combined with Debtor's correct name; filer may add such other names as additional Debtors if desired (but this is neither required nor recommended).

For both organization and individual Debtors. Name variations may be optionally provided as additional debtors. Do not combine multiple names in one section. Provide each name variation and address as described in the instructions for item 2 below.

- 1c. Enter a mailing address for the Debtor named in item 1a or 1b.
- Additional Debtor's name. If an additional Debtor is included, complete item 2, determined and formatted per Instruction 1. For additional Debtors, attach either Addendum (Form UCC1Ad) or Additional Party (Form UCC1AP) and follow Instruction 1 for determining and formatting additional names.
- 3. Secured Party's name. Enter name and mailing address for Secured Party or <u>full</u> Assignee who will be the Secured Party of record. For additional Secured Party is, attach either Addendum (Form UCC1Ad) or Additional Party (Form UCC1AP). <u>Optional: If there has been a full assignment of the initial Secured Party's right to be Secured Party of record before filing this form, either (1) enter Assignor Secured Party's name and mailing address in item 3 of this form and file an Amendment (Form UCC3) [see item 5 of that form]; or (2) enter Assignee's name and mailing address in item 3 of this form and, if desired, also Aattach Addendum (Form UCC1Ad) giving Assignor Secured Party's name and mailing address in item 11.</u>
- 4. Collateral. Use item 4 to indicate the collateral covered by this financing statement. If space in item 4 is insufficient, continue the collateral description in item 12 of the Addendum (Form UCC1Ad) or attach additional page(s) and incorporate by reference in item 12 (e.g., See Exhibit A). Do not include social security numbers or other personally identifiable information.

Note: If this financing statement covers timber to be cut, covers as-extracted collateral, and/or is filed as a fixture filing, attach Addendum (Form UCC1Ad) and complete the required information in items 13, 14, 15, and 16. Consult applicable state UCC law for filing location.

- 5. If collateral is held in a trust or being administered by a decedent's personal representative, check the appropriate box in item 5. If more than one Debtor has an interest in the described collateral and the check box does not apply to the interest of all Debtors, the filer should consider filing a separate Financing Statement (Form UCC1) for each Debtor.
- 6a. If this financing statement relates to a Public-Finance Transaction, Manufactured-Home Transaction, or a Debtor is a Transmitting Utility, check the appropriate box in item 6a. If a Debtor is a Transmitting Utility and the initial financing statement is filed in connection with a Public-Finance Transaction or Manufactured-Home Transaction, check only that a Debtor is a Transmitting Utility.
- 6b. If this is an Agricultural Lien (as defined in applicable state's enactment of the Uniform Commercial Code) or if this is not a UCC security interest filling (e.g., a tax lien, judgment lien, etc.), check the appropriate box in item 6b and attach any other items required under other applicable law.
- 7. Alternative Designation. If filer desires (at filer's option) to use the designations lessee and lessor, consignee and consignor, seller and buyer (such as in the case of the sale of a payment intangible, promissory note, account or chattel paper), bailee and bailor, or licensee and licensor instead of Debtor and Secured Party, check the appropriate box in item 7.
- 8. Optional Filer Reference Data. This item is optional and is for filer's use only to provide reference information the filer may find useful. For filer's convenience of reference, filer may enter in item 8 any identifying information that filer may find useful. Do not include social security numbers or other personally identifiable information.

UCC1 AD Instruction changes:

Instructions for UCC Financing Statement Addendum (Form UCC1Ad)

Please type or print this form. Be sure it is completely legible. Forms with handwritten entries may be rejected. Read and follow all Instructions.

Fill in form very carefully; mistakes may have important legal consequences. If you have questions, consult your attorney. The filing office cannot give legal advice.

Unless specifically required by applicable state law, **DO NOT** include social security numbers, driver's license numbers, financial account numbers or other non-public personally identifiable information anywhere on the form.

Form instructions are intended for paper forms. Electronic UCC filling parameters and instructions may differ from the below instructions.

Send completed form and any attachments to the filing office, with the required fee.

Please type or laser-print this form. Be sure it is completely legible. Read and follow all Instructions; use of the correct name for the Debtor is crucial. Fill in form very carefully; mistakes may have important legal consequences. If you have questions, consult your attorney. The filing office cannot give legal advice.

ITEM INSTRUCTIONS

- 9. **Name of first Debtor.** Enter name of first Debtor exactly as shown in item 1 of Financing Statement (Form UCC1) to which this Addendum relates. The name will not be indexed as a separate debtor. The Debtor name in this section is intended to cross-reference this Addendum with the related Financing Statement (Form UCC1).
 - If the box in item 1 of the Financing Statement (Form UCC1) was checked because Individual Debtor name did not fit, the box in item 9 of this Addendum should be checked.
- 10. Additional Debtor's name. If this Addendum adds an additional Debtor, complete item 10 in accordance with Instruction 1 of Financing Statement (Form UCC1). For additional Debtors, attach either an additional Addendum or Additional Party (Form UCC1AP) and follow Instruction 1 of Financing Statement (Form UCC1) for determining and formatting additional names.
- 11. Additional Secured Party's name or Assignor Secured Party's name. If this Addendum adds an additional Secured Party, complete item 11 in accordance with Instruction 3 of Financing Statement (Form UCC1). For additional Secured Parties, attach either an additional Addendum or Additional Party (Form UCC1AP) and complete applicable items in accordance with Instruction 3 of Financing Statement (Form UCC1). In the case of a full assignment of the Secured Party's interest before the filing of this financing statement, if filer has provided the name and mailing address of the Assignee in item 3 of Financing Statement (Form UCC1), filer may enter Assignor Secured Party's name and mailing address in item 11.
- 12. Additional Collateral Description. If space in item 4 of Financing Statement (Form UCC1) is insufficient or additional collateral information must be provided, enter additional collateral information in item 12. If space in item 12 is insufficient for the additional collateral information, or attach additional page(s) and incorporate by reference in item 12 (e.g., See Exhibit A). Do not include social security numbers or other personally identifiable information.
- 13-16. Real Estate Record Information. If this Financing Statement is to be filed in the real estate records and covers timber to be cut, covers as-extracted collateral, and/or is filed as a fixture filing, complete items 1-4 of the Financing Statement (Form UCC1), check the box in item 13, check the appropriate box in item 14, and complete the required information in items 15 and 16. If the Debtor does not have an interest of record, enter the name and address of the record owner in item 15. Provide a sufficient description of real estate in accordance with the applicable law of the jurisdiction where the real estate is located in item 16. If space in items 15 or 16 is insufficient, attach additional page(s) and incorporate by reference in items 15 or 16 (e.g., See Exhibit A), and continue the real estate record information.
 Do not include social security numbers or other personally identifiable information.
- Miscellaneous. Under certain circumstances, additional information not provided on the Financing Statement (Form UCC1) may be required, such as additional information to distinguish a trust from other trusts having one or more of the same settlors or testators. Also, some states have non-uniform requirements. Use this space if the additional information will fit within the space provided. Otherwise, or attach additional page(s) and incorporate by reference in item 17 (e.g., See Exhibit A) to provide such additional information or to comply with such requirements. If not otherwise needed, otherwise, leave this field blank. Do not include social security numbers or other personally identifiable information.

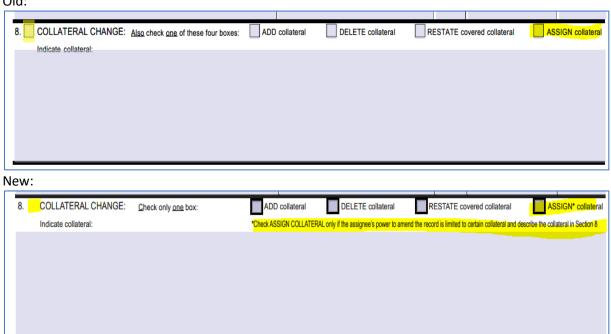
${\sf UCC3\ Item\ 5}$ removed the beginning check box.

Old:

| 0.0. | | | | | | | |
|--|--|--|--|--|--|--|--|
| 5. PARTY INFORMATION CHANGE: Check one of these two boxes: This Change affects Debtor or Secured Party of record | AND Check one of these three boxes to: CHANGE name and/or address: Complete item 6a or 6b; and item 7a or 7b and item 7c DELETE name: Give record name to be deleted in item 6a or 6b | | | | | | |
| New: | | | | | | | |
| 5. PARTY INFORMATION CHANGE: | | | | | | | |
| Check one of these two boxes: | AND Check one of these three boxes to: CHANGE name and/or address: Complete ADD name: Complete item DELETE name: Give record name | | | | | | |
| This Change affects Debtor or Secured Party of record | item 6a or 6b; and item 7a or 7b and item 7c Ta or 7b, and item 7c to be deleted in item 6a or 6b | | | | | | |

UCC 3 Item 8 removed the beginning check box and added instructions for 'ASSIGN collateral' box to clarify that it is used with the assignment and is not a collateral amendment.

Old:



UCC3 Instruction changes:

Instructions for UCC Financing Statement Amendment (Form UCC3)

Please type or print this form. Be sure it is completely legible. Forms with handwritten entries may be rejected. Read and follow all Instructions.

Fill in form very carefully; mistakes may have important legal consequences. If you have questions, consult your attorney. The filing office cannot give legal advice.

Unless specifically required by applicable state law, **DO NOT** include social security numbers, driver's license numbers, financial account numbers or other non-public personally identifiable information anywhere on the form.

Form instructions are intended for paper forms. Electronic UCC filing parameters and instructions may differ from the below instructions.

Send completed form and any attachments to the filing office, with the required fee.

Please type or laser-print this form. Be sure it is completely legible. Read and follow all Instructions, especially Instruction 1a; correct file number of initial financing statement is crucial.

Fill in form very carefully; mistakes may have important legal consequences. If you have questions, consult your attorney. The filing office cannot give legal advice.

Send completed form and any attachments to the filing office, with the required fee.

ITEM INSTRUCTIONS

A and B. To assist filing offices that might wish to communicate with filer, filer may provide information in item A and item B. These items are optional.

C. Complete item C if filer desires an acknowledgment sent to them. If filing in a filing office that returns an acknowledgment copy furnished by filer, present simultaneously with this form the Acknowledgment Copy or a carbon or other copy of this form for use as an acknowledgment copy.

Always complete items 1a and 9.

- 1a. File Number. Enter file number of initial financing statement to which this Amendment relates. Enter only one file number. In some states, the file number is not unique; in those states, also enter in item 1a, after the file number. If required by a local filing office or optionally when filing at the state level, the date of filing may be added after the initial financing statement file numberthat the initial financing statement was filed.
- 1b. If this Amendment is to be filed in the real estate records or in any other filing office where the name of current Debtor is required for indexing purposes, check the box in item 1b and enter Debtor name in item 13 of Amendment Addendum (Form UCC3Ad). Complete item 13 in accordance with instructions on Amendment Addendum (Form UCC3Ad). If Debtor does not have an interest of record, enter the name and address of the record owner in item 16 of Amendment Addendum (Form UCC3Ad).

Note: Show purpose of this Amendment by checking box 2, 3, 4, 5, or 8 (in items 5 and 8 you must check additional boxes); also complete items 6, 7, and/or 8 as appropriate. Some, but not all filing offices may accept certain combinations of multiple actions on an Amendment. Filing offices that accept multiple actions may charge an additional fee. Some filing offices that accept multiple actions may only index one of the actions requested. Consult the administrative rules of the designated filing office to determine the extent to which multiple actions will be accepted, indexed, and the applicable filing fees for multiple actions.

- Termination. To terminate the effectiveness of the identified financing statement with respect to the security interest(s) of authorizing Secured Party, check box in item 2. See Instruction 9 below.
- 3. Assignment. To assign (1) some or all of Assignor's right to amend the identified financing statement, or (2) the Assignor's right to amend the identified financing statement with respect to some (but not all) of the collateral covered by the identified financing statement: Check box in item 3 and enter name of Assignee in item 7a or 7b; always enter the Assignee's mailing address in item 7c. Also enter name of Assignor in item 9. If assignment affects the right to amend the financing statement with respect to some (but not all) of the collateral covered by the identified financing statement, check the ASSIGN collateral box and indicate the particular collateral covered in item 8.
- 4. Continuation. To continue the effectiveness of the identified financing statement with respect to the security interest(s) of authorizing Secured Party, check box in item 4. See Instruction 9 below.Note: a continuation statement must be filed within six months before the lapse date. Consult filing office rules to determine the first and last days permitted for filing continuation statements.
- 5-7. Party Information Change. To indicate a party information change, check this box; also check additional boxes (as applicable) and complete items 5, 6, and/or 7 as appropriate.

To change the name and/or address of a party (items 5, 6, and 7): Check box in item 5 to indicate whether this Amendment relates to a Debtor or Secured Party of record; and check the CHANGE name and/or mailing address box in item 5 and enter name of affected party (current record name) in item 6a or 6b; and repeat or enter the new name in item 7a or 7b; always enter the party's mailing address in item 7c.

To add a party (items 5 and 7): Check box in item 5 to indicate whether this Amendment relates to a Debtor or Secured Party of record; and check the ADD name box in item 5 and enter the added party's name in item 7a or 7b; always enter the party's mailing address in item 7c. For additional Debtors or Secured Parties, attach Amendment Additional Party (Form UCC3AP), using correct name format.

To delete a party (items 5 and 6): Check box in item 5 to indicate whether this Amendment relates to a Debtor or Secured Party of record; and check the DELETE name box in item 5 and enter the deleted party's name in item 6a or 6b.

Collateral Change. To indicate a collateral change, check this box; also check additional box (as applicable) and describe the change in item 8.
 If space in item 8 is insufficient, continue collateral description in item 14 of Amendment Addendum (Form UCC3Ad). Do not include social security numbers or other personally identifiable information.

To add collateral: Check the ADD collateral box in item 8 and indicate the additional collateral.

To delete collateral: Check the DELETE collateral box in item 8 and indicate the deleted collateral. A partial release is a DELETE collateral change.

To restate covered collateral description: Check the RESTATE covered collateral box in item 8 and indicate the restated collateral.

To assign the right to amend the financing statement with respect to part (but not all) of the collateral covered by the identified financing statement: Comply with Instruction 3 above, <u>and</u>-check the ASSIGN collateral box in item 8 and describe the collateral subject to the partial assignment.

-If, due to a full release of collateral, filer no longer claims a security interest under the identified financing statement, check box in item 2 (Termination) and not a box in item 8 (Collateral Change).

- 9. Name of Authorizing Party. Enter name of the party of record authorizing this Amendment. In most cases, the authorizing party is the Secured Party of record. If this is an Amendment (Assignment), enter the Assignor' secured party's name in item 9a or 9b. If this is an Amendment (Termination) authorized by a Debtor, check the box in item 9 and enter the name of the Debtor authorizing this Amendment in item 9a or 9b. If this Amendment (Termination) is to be filled or recorded in the real estate records, also enter, in item 12 of Amendment Addendum (Form UCC3Ad), the name of Secured Party of record. Optional: if-# there is more than one authorizing Secured Party or Debtor, enter additional name(s) in item 1844 of the Amendment Addendum (Form UCC3Ad) or attach an exhibit listing the additional parties that authorized the amendment.
- Optional Filer Reference Data. This item is optional and is for filer's use only. For filer's convenience of reference, filer may enter in item 10 any identifying information that filer may find useful. Do not include social security numbers or other personally identifiable information.

UCC3 AD Item 14 modified so filer can indicate whether the field is used for additional collateral or other information (such as information about a trust)

Old:

| Jia: | | | | | | | |
|------|---|--|--|--|--|--|--|
| | | | | | | | |
| 14. | 14. ADDITIONAL SPACE FOR ITEM 8 (Collateral): | | | | | | |
| | | | | | | | |
| | | | | | | | |
| | | | | | | | |
| | | | | | | | |
| Nev | New: | | | | | | |
| | | | | | | | |

14. ADDITIONAL SPACE FOR (CHECK ONE BOX): ITEM 8 (Collateral) OR OTHER INFORMATION (Please Describe)

UCC3 AD Instruction changes:

Instructions for UCC Financing Statement Amendment Addendum (Form UCC3Ad)

Please type or print this form. Be sure it is completely legible. Forms with handwritten entries may be rejected. Read and follow all Instructions.

Fill in form very carefully; mistakes may have important legal consequences. If you have questions, consult your attorney. The filing office cannot give legal advice.

<u>Unless specifically required by applicable state law, **DO NOT** include social security numbers, driver's license numbers, financial account numbers or other non-public personally identifiable information anywhere on the form.</u>

Form instructions are intended for paper forms. Electronic UCC filing parameters and instructions may differ from the below instructions.

Send completed form and any attachments to the filing office, with the related UCC3 Amendment Form and the correct fee.

Please type or laser-print this form. Be sure it is completely legible. Read and follow all Instructions; use of the correct name for the Debtor is crucial.

Fill in form very carefully; mistakes may have important legal consequences. If you have questions, consult your attorney. The filing office cannot give legal advice.


ITEM INSTRUCTIONS

- File Number. Enter file number of initial financing statement as shown in item 1a of Amendment (Form UCC3) to which this Amendment Addendum relates.
- Name of Authorizing Party. Enter information exactly as shown in item 9 on Amendment (Form UCC3).
- 13. Name of Debtor on related Financing Statement. If this Amendment (Form UCC3) is to be filed in the real estate records or in any other filing office where the name of a current Debtor of record is required for indexing purposes, enter Debtor name in item 13a or 13b. Item 13 is intended to cross-reference the Amendment (Form UCC3) and Amendment Addendum with the related Financing Statement (Form UCC1). If more than one current Debtor, enter additional name(s) in item 14 or on additional Amendment Addendum (Form UCC3Ad). Do not use item 13 to change, add, or delete a Debtor name.
- 14. Additional Space for Item 8 (Collateral) or Other Information. If space in item 8 of Amendment (Form UCC3) is insufficient or other additional information must be provided, check the box to indicate the type of information in item 8 and then enter the additional collateral or other information in item 14 or attach additional page(s) and incorporate by reference in item 14 (e.g., See Exhibit A). Do not include social security numbers or other personally identifiable information.
- 15-17. Real Estate Record Information. If this Amendment (Form UCC3) is to be filed in the real estate records, complete the required information (items 15, 16, and 17). If this Amendment (Form UCC3) covers timber to be cut, covers as-extracted collateral, and/or is filed as a fixture filing, check appropriate box in item 15. If the Debtor does not have an interest of record, enter the name and address of the record owner in item 16. Provide a sufficient description of real estate in accordance with the applicable law of the jurisdiction where the real estate is located in item 17. If space in items 16 or 17 is insufficient, attach additional page(s) and incorporate by reference in items 16 or 17 (e.g., See Exhibit A), and continue the real estate information. Do not include social security numbers or other personally identifiable information.
- 18. **Miscellaneous.** Under certain circumstances, additional information not provided on the Financing Statement Amendment (Form UCC3) may be required. Also, some states have non-uniform requirements. Use this space or attach additional page(s) and incorporate by reference in item 18 (e.g., See Exhibit A) to provide such additional information or to comply with such requirements; otherwise, leave blank. Do not include social security numbers or other personally identifiable information.


UCC11

- Condensed all of Item 2 into one section.
- Added non-certified search box.
- Rearranged 'unlapsed' and 'all' records options in item 2.
- Provided option check boxes in item 2 to include or not include copies.
- Added check box to include other types of liens that can be found on the same search.

Old:



New:



UCC11 Instruction changes:

Instructions for-Information Request (Form UCC11)

- Many state-level filing offices provide online search capabilities. Online searches are often faster and less costly than those conducted using this form. Please consider performing your search online, if available. Check with the appropriate filing office for more details.
- Please type or laser-printlf submitting this form to conduct a search, Bebe sure it is completely legible. Forms with handwritten entries may be rejected or have an adverse effect on the search results. Read and follow all Instructions, especially Instruction 1; use of the correct name for the Debtor is crucial
- Fill in form very carefully; mistakes may have important legal consequences. If you have questions, consult your attorney. The filing office cannot give legal advice. Unless specifically required by applicable state law, **DO NOT** include social security numbers, driver's license numbers, financial account numbers or other non-public personally identifiable information anywhere on the form.
- Send completed form parts 1 and 2 (labeled Filing Office Copy (1) and (2)) to the filing office, with the required fee.
- Filing office may offer additional information options. Contact filing office or use form specially designed provided by filing office to obtain additional information options.

ITEM INSTRUCTIONS

A and B. To assist filing offices that might wish to communicate with filersubmitter, submitterfiler may provide information in item A and item B. These items are optional.

- C. Provide name and address of requester submitter in item C. This item is NOT optional.
- Debtor's name. Enter only one Debtor name in item 1 -- either an organization's name (1a) or an individual's name (1b). Enter Debtor's correct name. Do not abbreviate words that are not already abbreviated in the Debtor's name.
- Organization Debtor Name. "Organization Name" means the name of an entity that is not a natural person. A sole proprietorship is not an organization, even if the individual proprietor does business under a trade name. If Debtor is a registered organization (e.g., corporation, limited partnership, limited liability company), it is advisable to examine Debtor's current filed public organic records to determine Debtor's correct name. Trade name is insufficient. If a corporate ending (e.g., corporation, limited partnership, limited liability company) is part of the Debtor's name, it must be included. Do not use words that are not part of the Debtor's name.
- Individual Debtor Name. "Individual Name" means the name of a natural person; this includes the name of an individual doing business as a sole proprietorship, whether or not operating under a trade name. The term includes the name of a decedent where collateral is being administered by a personal representative of the decedent. The term does not include the name of an entity, even if it contains, as part of the entity's name, the name of an individual. Prefixes (e.g., Mr., Mrs., Ms.) and titles (e.g., M.D.) are generally not part of an individual name. Indications of lineage (e.g., Jr., Sr., III) generally are not part of the individual's name, but may be entered in the Suffix box. Enter individual Debtor's surname (family name) in Individual's Surname box, first personal name in First Personal Name box, and all additional names in Additional Name(s)/Initial(s) box. If a Debtor's name consists of only a single word, enter that word in Individual's Surname box and leave other boxes blank.
 - For both <u>organization and individual Debtors</u>. Do not use Debtor's trade name, DBA, AKA, FKA, division name, etc. in place of or combined with Debtor's correct name; filer may add such other names as additional Debtors if desired (but this is neither required nor recommended).
- Information Options. Information options relating to UCC filings and other notices on file in the filing office that include as a Debtor name the name identified in item 1. Please note that it is permissible to select an option in 2a and also check an option in 2b. Check the "NON-CERTIFIED" box or, if a certified search is required, the "CERTIFIED (Optional)" box. Please note that certified searches may have a longer turnaround time and additional fees may apply. appropriately in items 2a, 2b, or 2c. If no box is checked, the filing office will perform a NON-CERTIFIED search by default.
- 2a. Check appropriate box in item 2a; the box "ALL" if you are requesting a search of all active records, including lapsed filings, or the box "UNLAPSED" if you are requesting a search of only active records that have not lapsed.
- 2b. Check the appropriate box to indicate whether you want copies of disclosed records included with the search, in item 2b to request copies of records appearing on the search response; the box "ALL" if you are requesting copies of all active records, including lapsed filings, or the box "UNLAPSED" if you are requesting copies of only active records that have not lapsed. If "NO" is checked, the filing office will provide only a listing with summaries of the disclosed records.
 - Check the "INCLUDE ALL AVAILABLE LIENS IN INDEX (if applicable)" box if you want the search to include other types of liens filed in the same index that match the name searched. Check with the filing office to determine whether other types of liens are available.
- 2e 3. Complete item-2e 3 ONLY if you are not ordering a search but wish to ordering copies of specific records by record number. The filing office will provide only the specific records ordered. If certified copies or records are required, check the "CERTIFIED (Optional)" box. Please note that ordering certified copies may require additional fees and result in a longer turnaround time.
- 3 4... Additional Services. Some filing offices offer service options in addition to those offered in item 2. These may be shown on the face of this form or may otherwise be publicized by the particular filing office. Caution: if any of these additional service options introduces a search criterion (e.g., limiting search to named Debtor at an address in a specified city and state) that narrows the scope of the search, this may result in an incomplete search (that fails to list all filings against the named Debtor) and you may fail to learn information that might be of value to you.
- 4.-5. Delivery Instructions. Unless otherwise instructed, filing office will mail information to the name and address in item C. Contact filing office concerning availability of other delivery options. Check appropriate box (4a or 4b 5a or 5b) if optional services are available from the filing office and are being requested.
- 5a. If information is to be picked up from the filing office, check the "Pick Up" box.
- 5D. For other than mail or pick up, check the "Other" box and specify the other delivery method that is being requested. If requesting delivery service, provide delivery service's courier name and requestor's account number to bill for delivery charge. Filing office will not deliver by delivery service unless prepaid waybill or account number for billing is provided.